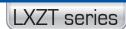
LEADED, LOW FREQUENCY kHz BAND CERAMIC RESONATORS



Pb in ceramic (exempt per RoHS 2002/95/EC Annex (7))





> FEATURES:

- Standard frequency range from 190kHz to 1250kHz.
- Low cost timing solution.
- Low resonant impedance.

> APPLICATIONS:

- Microprocessor clocks.
- Electrical appliances.
- Remote controls.

STANDARD SPECIFICATIONS:

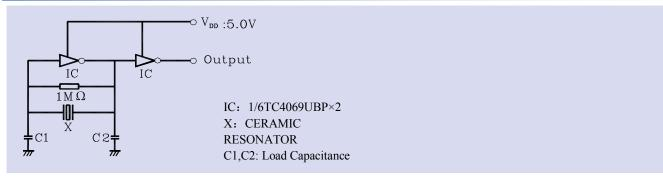
Item	Requirement
Oscillation Frequency	190.00kHz to 1250.00kHz
Resonant Impedance	See Table 2.1
Frequency Tolerance and	
stability	See Table 2.1 [*]
Withstanding Voltage (V)	50 (DC , 1 min)
Rating Voltage	
(1) D.C.Voltage	6 V.D.C. max
(2) A.C. Voltage	15 Vp-p. max
Load Capacitance	See Table 2.1
Insulation Resistance	100M
Operating Temperature	-25°C to + 85°C*
Storage Temperature	-40°C to +85°C
Aging Rate (Fosc)	±0.3% (From initial value)

* Please contact ABRACON for tighter stability and/or wider temperature range

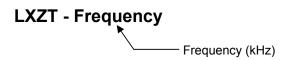
Table 2.1

Frequency Range (kHz)	C1 (pF) ±20%	C2 (pF) ±20%	Resonant Impedance	Frequency Stability at -25°C to +85°C	Freq. Tolerance at 25°C
190 - 249	330	470	20Ω max.	± 0.3%	±1.0 kHz
250 - 374	220	470	20Ω max.	± 0.3%	±1.0 kHz
375 - 429	120	470	20Ω max.	± 0.3%	±2.0 kHz
430 - 509	100	100	20Ω max.	± 0.3%	±2.0 kHz
510 - 699	100	100	30Ω max.	± 0.3%	±2.0 kHz
700 - 999	100	100	70Ω max.	± 0.3%	± 0.5%
1000 - 1250	100	100	100Ω max.	± 0.3%	± 0.5%

TEST CIRCUIT:



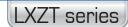
OPTIONS & PART IDENTIFICATION:







LEADED, LOW FREQUENCY kHz BAND CERAMIC RESONATORS

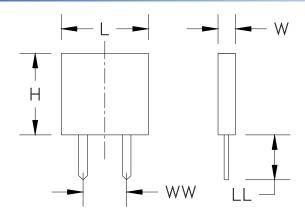


Pb in ceramic (exempt per RoHS 2002/95/EC Annex (7))





OUTLINE DIMENSIONS



Dimension: Inches (mm)

Frequency Range	L	W	Н	LL	ww
190-249 kHz	0.53 (13.5)	0.14 (3.6)	0.58 (14.7)	0.32 (8.0)	0.39 (10.0)
250-374 kHz	0.43 (11.0)	0.14 (3.6)	0.48 (12.2)	0.28 (7.0)	0.30 (7.7)
375-429 kHz	0.31 (7.9)	0.14 (3.6)	0.37 (9.3)	0.24 (6.0)	0.20 (5.0)
430-699 kHz	0.28 (7.0)	0.14 (3.5)	0.35 (9.0)	0.16 (4.0)/0.24 (6.0)	0.20 (5.0)
700-1250 kHz	0.20 (5.1)	0.09 (2.2)	0.25 (6.3)	0.16 (4.0)	0.10 (2.5)

> CAUTION

- Do not apply excess mechanical stress to the component body or terminations. Do not attempt to re-form or bend the components as this will cause damage to the component.
- This component is not hermetically sealed. Do not clean or wash the component.
- Reflow soldering: Do not use strong acidity flux, such as flux with chlorine content of greater than 0.2wt% during reflow Soldering.
- Do not expose the component to open flame.
- This specification applies to the functionality of the component as a single unit. Customers are advised to insure that the component is thoroughly evaluated in the particular application.
- Shelf life: The warranted shelf life of this product is six months after the delivery date under the conditions of sealed, unopened, original packaging.
- Storage conditions: If the product is to be stored for a period greater than six months after the delivery date, it is recommended that customers confirm the solderability and characteristics for the product prior to use.
- This product is not recommended for use in the following applications: Automotive, Medical, Military, Safety, or any other high-reliability, life-dependent application. Contact Abracon Corporation prior to using this product when in doubt.



